

## In the Know

### Secondary Life Skills & MDS Classes Learn About Famous Americans!!!

In our Famous American issue read about Thomas Edison, find a recipe for American cherry Pie, and learn who one class voted as their Famous American!

Read all about it in this issuel

Our Secondary Star Reporter Classes are:

- Springhouse Middle
- Whitehall Coplay Middle
- Parkland H. S.
- So. Mountain Middle

Famous Americans





light bulb

CLIU Star Reporter Secondary Edition

Volume 6

February 2006

#### Inside this issue:


Social Connection- by Mrs. Boose's Class—Springhouse

Reader Review-By Mr. Derrico's Class-Whitehall Middle

Create It- by class— So. Mountain

Feature Article- by Ms. Gilbert's Class— Parkland H.S.

What's Cookin"?-by Mrs. Youndt's Class Wm. Allen

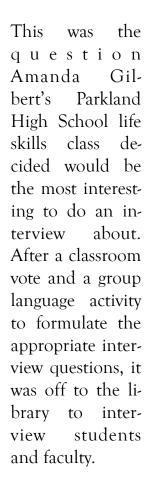


. In our next issue: Want to learn about

our weather. Check out the next issue of Star Reporter!



# Who is a famous American that you admire?



Marissa Malaska, Katie Martnick and Melissa Boyko participated in the interviews. Here is what their peers had to say about famous Americans they admire history and today.

#### Dana Szabo

#### Admires: Harriet Tubman

Why: Sacrified her own life and safety for the other people – led the slaves from the South to the North to safety

Special trait: brave, even when own health failing she stilled put other people first

D-123

#### Ben Rento

#### Admires: Martin Luther King Jr.

Why: He did great things for the African Americans and their freedom

Special trait: brave and courageous

D-123

#### Christine Reilly

#### Admires: Sean Faris

Why: Accomplished many things, actor and model, and is very intelligent

Facts: looks like Tom Cruise - pretended to be his son

starred in the movies, <u>Sleepover</u> and Yours, Mine and Ours

D-211

#### Denisha Robinson

#### Admires: Tyra Banks

Why: supermodel who is talented - has own TV show

Special trait: role model for teenagers

D-206

#### Melissa Ortiz

#### Admires: Raven Symone

Why: likes that she is not skinny - proud of who she is

Special trait: an actress who stands tall for what she believes in


D-206



Christine Reilly, Marissa Malaska, Melissa Ortiz, Denisha Robinson



Melissa Boyko, Ben Rento, Dana Szabo, Marissa Malaska













#### FAMOUS AMERICANS









Reporters at Whitehall Coplay Middle School: Joshua, Mike,



Diana, Jeffrey, Brittany, Rebecca, Stephanie, Gabe, Chris, Felicia,

Jasmine.















This month

class read

biography about











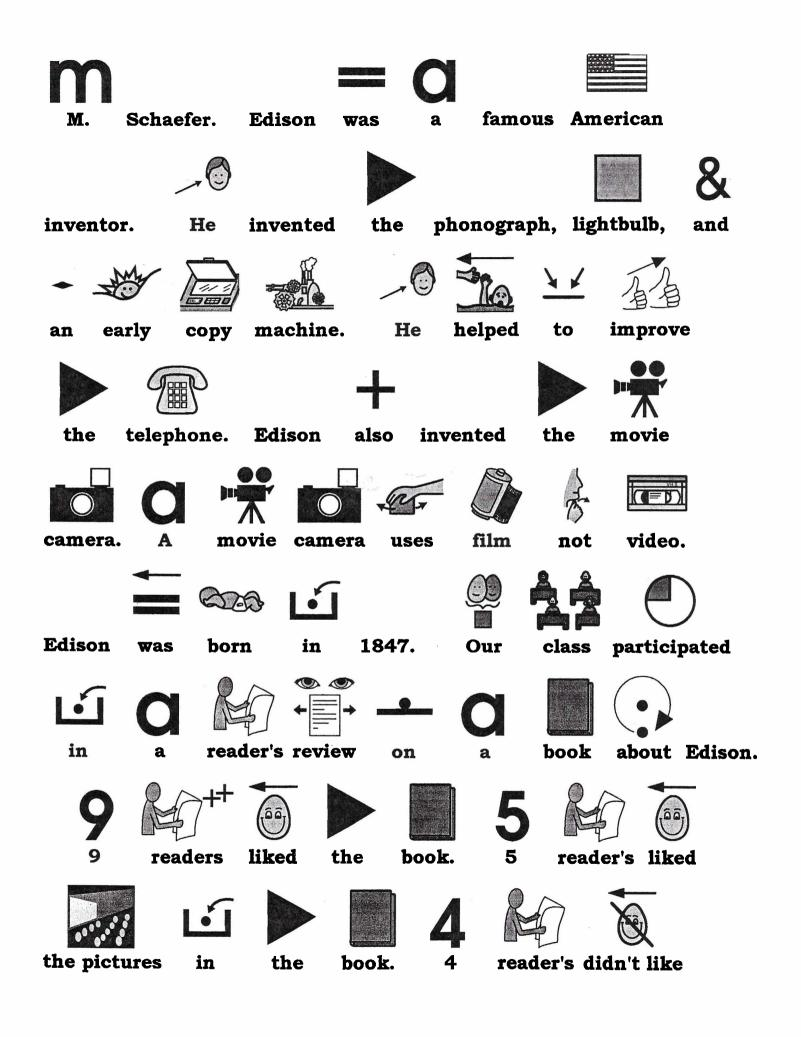
Thomas Edison.


The author of the

story

is


Lola





the

book.



## Allen High Kids Get Patriotic with Cherry Pie!

Julyman Pena

Kimberly Ocelus



Hakeemah Blanch

**Krystol Evans** 

The students at Allen High in Mary Youndt's class voted to make cherry pie! We made 2 kinds of pies. One pie had whipped cream on top of it, and the other pie had a crumb topping. The recipe for the crumbs is:

1/4 cup sugar 1/2 cup flour 1/4 cup butter

The pies were very easy to make! We used cookie dough crusts and canned cherry pie filling.

We had a taste test, and asked people around the school to vote for their favorite kind of pie! The winner was...the crumb pie!!!

We have pictures of our cooking projects and tasting tests!

## Allen High Kids Get Patriotic with Cherry Pie!



Get the ingredients together!

Scoop out the cherries.



Spoon out the cool whip.



**Swirl it around!** 

Make the crumb topping.

Pour it on top.



Let's taste and vote!

Two beautiful pies!

### **American Cherry Pie**

- 1. Open packaging on the first pie crust.
- 2. Open packaging on the second pie crust.
- 3. Carry a can of cherry pie filling to the can opener.
- 4. Use the can opener to open the can of cherry pie filling.
- 5. Carry a can of cherry pie filling to the can opener.
- 6. Use the can opener to open the can of cherry pie filling.
- 7. Get a large spoon from the silverware drawer.
- 8. Use the spoon to scoop out the cherry pie filling, and put the filling into one of the pie crusts.
- 9. Use the spoon to scoop out the cherry pie filling, and put the filling into the other pie crust.
- 10. Open the container of cool whip.
- 11. Scoop cool whip on top of one of the pies.
- 12. Swirl the cool whip on top of the pie.
- 13. Now it's time to make the crumb topping!
- 14. Use a measuring cup to measure ¼ cup of sugar, and pour into a bowl.
- 15. Use a measuring cup to measure ½ cup of flour, and pour into a bowl.
- 16. Your teacher unwrapped and softened some butter, so let's put it into the bowl.
- 17. Use a fork to stir and crumble the butter into the mix.
- 18. Spoon the crumb mixture over the second cherry pie.
- 19. Now we are going to bake the crumb pie! We'll be all set for our taste test!





